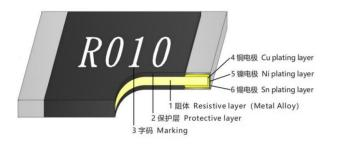


#### Application

- Instrument and meter
- Power Amplifier
- Notebook, personal computer
- Precision power supply
- Battery Management system
- Electric Power tool

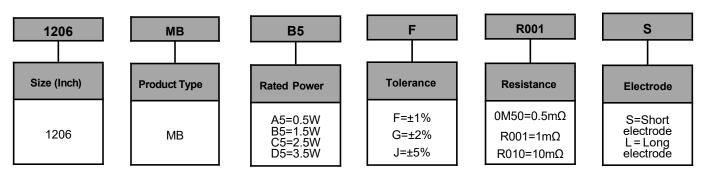
#### Product structure



# Features

- Power rating up to 1.5W
- Excellent temperature coefficient characteristics
- Excellent long-term stability
- Non-inductive resistance
- High application temperature range -55 to +170 °C due to special design
- RoHs compliant and halogen free
- AEC-Q200 qualification

# Part Number Explanation



#### Standard Electrical Specifications

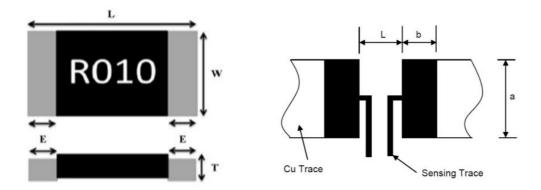
Туре	Part Number	Rated Power /W	TCR ppm/℃	Resistance /mΩ	Marking	Applicable temperature range /℃
	1206MBB5FR001S	1.5	350	1	R001	
	1206MBB5FR002S	1.5	350	2	R002	
1206	1206MBB5FR003S	1.5	350	3	R003	-55~170
	1206MBB5FR004S	1.5	350	4	R004	
	1206MBB5FR005S	1.5	50	5	R005	



# Standard Electrical Specifications

1206MBB5FR006S	1.5	50	6	R006	
1206MBB5FR007S	1.5	50	7	R007	
1206MBB5FR008S	1.5	50	8	R008	
1206MBB5FR009S	1.5	50	9	R009	
1206MBB5FR010S	1.5	50	10	R010	
1206MBB5FR***S	1.5	50	11-100	R***	

### Type Dimension



# Standard Electrical Dimension

Туре	Resistance Range (mΩ)	Electrode	L	w	т	E
1206	1-100	Short	3.2±0.2	1.6±0.2	0.6±0.2	0.5±0.2

## PCB-layout proposal

Туре	Resistance Range (mΩ)	Electrode	a	b	L
1206	1-100	Short	1.80	1.70	1.60

Unit: mm

Unit: mm



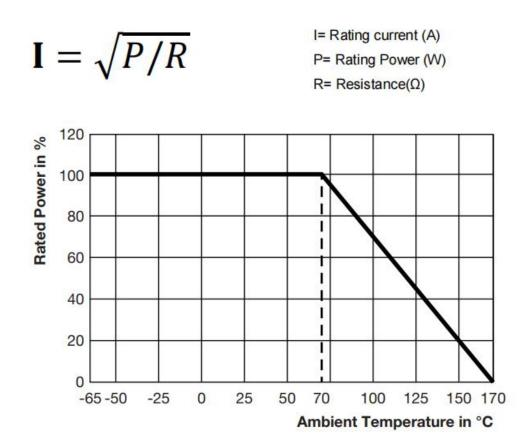
#### **Power Derating Curve**

The Operating Temperature Range: -55°C ~+170°C

For resistors operated in ambient temperatures above 70°C, power rating must be derated in accordance with the curve below

#### **Rating Current**

The following equation may be used to determine the DC (Direct Current) or AC (Alternating Current) (RMS, root mean square value) of normal rated power. However, if the result value exceeds the highest current of regulated standards (paragraph 5), the highest normal rated power is to be used





# Reliability Test and Requirement

Test Item	Test Method	Procedure	Requirements
Temperature Coefficient of Resistance (T.C.R)	MIL-STD-202 Method 304	TCR (ppm/°C) = $\frac{(R2-R1)}{R1(T2-T1)} \times 10^6$ R1: resistance at 25°C (T1) R2: resistance at 125°C (T2)	Refer to Electrical Specification
Short Time Overload	JIS C 5201-1 clause 4.13	The number of rated power are as follows: 5 times of rated power Rating power duration: 5secs	±1.0%
High Temperature Exposure	JIS C 5201-1 clause 4.23.2	170°C±2°C for 1000hrs	±1.0%
Solderability	JIS C 5201-1 clause 4.17	245±5°C for 3 ±0.5secs	The covered area >95%
Low Temp. Storage	JIS C 5201-1 clause 4.23.4	-55°C±2°C for 1000hrs	±1.0%
Soldering Heat	MIL-STD-202 Method 210	260±5°C for 10±1 seconds.	±1.0%
Temperature Cycling	JIS C 5201-1 clause 4.19	-55°C to +155°C, 100 cycles	±1.0%
Load Life	MIL-STD-202 Method 108	$70^\circ\!\mathrm{C}\pm2^\circ\!\mathrm{C},~1000$ hours, at rated power 1.5 hours "ON", 0.5 hours "OFF	±1.0%
Temperature Humidity Bias Test	MIL-STD-202 Method103	+85℃, 85% RH, 10%bias, 1000hou	±0.5%
Mechanical shock	MIL-STD-202 Method 213	100 g'sec ,6 msec, 5puls	±0.5%
Vibration	MIL-STD-202 Method 204	Frequency varied 10 Hz to 2000 Hz in 1 min, 3 directions, 12 h	±1.0%
Moisture resistance	MIL-STD-202 Method 106	MIL-STD-202,method 106,No power, 7a and 7b not required	±1.0%



# Marking Format

• All type products marking are 4 digits.

"R" designates the decimal location in ohms e.g.  $1m\Omega$  the product marking is R001.

 $5m\Omega$  the product marking is R005 .

 $10m\Omega$  the product marking is R010.

"M"designates the decimal location in milli-ohms

e.g.  $0.5m\Omega$  the product marking is 0M50.

 $1.5m\Omega$  the product marking is 1M50.

 $2.5m\Omega$  the product marking is 2M50.

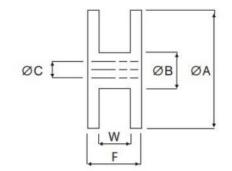
• The criteria to distinguishing the mark on the surface of products are that characters can be identified.

#### Quantity of Package

Туре	Resistance Value /mΩ	Electrode	Quantity /Pcs	
1206	1-100	Short	5000	

**Reel Dimensions** 





TYPE	ФА	ФВ	ФС	F	w
1206	178.0±2.0	60.0±1.0	13.5±0.5	11.4±0.1	9.0±0.3

Unit: mm

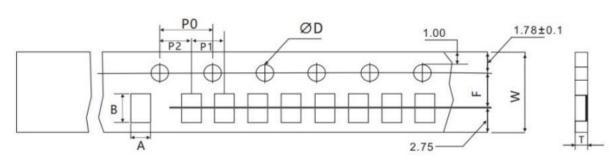


### MB Series

Current Sensing Resistor

Unit: mm

#### **Carrier Dimensions**



MB Series (1206)								
А	2.0±0.15	В	3.6±0.20	ΦD	1.5+0.1/0.0	F	3.50±0.05	
P0	4.00±0.10	P1	4.00±0.10	Po	2.00±0.05	W	8.00±0.10	
Т	0.84±0.10							

#### Peeling Strength of Top Cover Tape

Peeling Strength: 0.1-1.0N at a peel-off speed of 300 mm/min.

#### Storage Requirement

Temperature: 5~35°C, Humidity: 45%RH~75%RH

Sealed plastic bags with desiccant shall be used to reduce the oxidation of the termination and shall only be opened prior to use.

The products shall not be stored in areas where harmful gases containing sulfur or chlorine are present.

When the product is finally discarded, it can be treated as general electronic waste, and raw material compositions of CSR can be referred to MSDS.